SoftBank

Business Overview & Growth Strategy

SoftBank Corp. November 8, 2023

©2023 SoftBank Corp. All Rights Reserved

Disclaimer

Important Notice Regarding Forward Looking Statements and Other Information

This document is based on the information available to SoftBank Corp. ("we" or "the Company") as of the time hereof and assumptions which it believes are reasonable. Statements contained herein that are not historical facts, including, without limitation, our plans, forecasts, strategies and beliefs about our business and financial prospects, are forward-looking statements. Forward-looking statements often include the words such as "targets", "plans", "believes", "hopes", "continues", "expects", "aims", "intends", "will", "may", "should", "would", "could" "anticipates", "estimates", "projects" or words or terms of similar substance or the negative thereof. These forward-looking statements do not represent any guarantee by us or our management of future performance or of any specific outcome are subject to various risks and uncertainties, including, without limitation, general economic conditions, conditions in the Japanese telecommunications market, our ability to adopt new technologies and business models, competition with other mobile telecommunications providers, our ability to improve and maintain our telecommunications network, our reliance on third parties in conducting our business, including SoftBank Group Corp. and its other subsidiaries and associates, our major vendors and suppliers, and other third parties, risks relating to M&A and other strategic transactions, risks relating to information security and handling of personally identifiable information, changes in the substance and interpretation of other laws and regulations and other important factors, which may cause actual results to differ materially from those expressed or implied in any forward-looking statement. The Company expressly disclaims any obligation or responsibility to update, revise or supplement any forward-looking statement in any document or generally to the extent allowed by law or stock exchange rule. Use of or reliance on the information in this material is at your own risk. Information regarding companies other than the Company and our subsidiaries and associates is guoted from public sources and others, and we have neither verified nor are we responsible for the accuracy of information. The information presented herein regarding certain joint ventures and collaborations of the Company, Vision Fund and SoftBank Group Corp. portfolio companies and investments has been selected on a subjective basis, is provided solely for illustrative purposes and does not purport to be a complete listing of all such collaborations or joint ventures. SoftBank Group Corp., the Company and the Vision Fund each have different strategies and objectives with respect to their investments and portfolio company operations. There is no guarantee that any joint venture will be consummated on the terms expressed herein or at all, or that the joint venture will be successful. All such plans are subject to uncertainties and risks, as well as investor consents and regulatory approvals, as applicable. References to such portfolio companies and investments should not be a recommendation of any particular investment.

Important Notice Regarding Trading of SoftBank Corp. Common Stock and Unsponsored American Depository Receipts

The Company encourages anyone interested in trading in its common stock to do so on the Tokyo Stock Exchange. The Company's disclosures are not intended to facilitate trades in, and should not be relied on for decisions to trade, unsponsored American Depository Receipts ("ADRs") representing the shares of its common stock. The Company has not and does not participate in, support, encourage, or otherwise consent to the creation of any unsponsored ADR programs or the issuance or trading of any ADRs issued thereunder. The Company does not represent to any ADR holder, bank or depositary institution, nor should any such person or entity form the belief, that (i) the Company has any reporting obligations under the U.S. Securities Exchange Act of 1934 (the "Exchange Act") or (ii) the Company's website will contain on an ongoing basis all information necessary for the Company to maintain an exemption from registering its common stock under the Exchange Act pursuant to Rule 12g3-2(b) thereunder. To the maximum extent permitted by applicable law, the Company disclaims any responsibility or liability to ADR holders, banks, depositary institutions, or any other entities or individuals in connection with any unsponsored ADRs representing its common stock.

For the definitions of numbers on this presentation, please refer to SoftBank Corp.'s data sheet. Comparative period results (financial figures) have been restated due to the changes in accounting policies for transactions under common control in FY22Q3.

Corporate Data and Stock Information

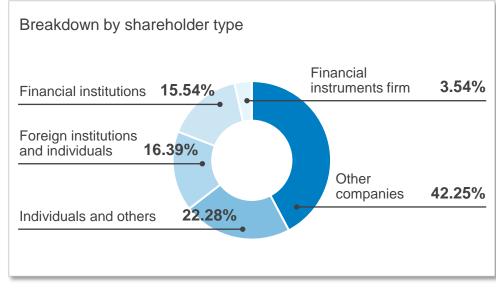


Corporate data

Trade Name	SoftBank Corp.	
Name and title of representative	Junichi Miyakawa, President & CEO	
Founded	December 9, 1986	
Nature of business	Provision of mobile communications services, sale of mobile devices, provision of fixed-line telecommunications and ISP services	
Number of employees	Standalone: 19,045 Consolidated: 54,986 (As of March 31, 2023)	
Common stock	JPY 209,378 million (As of September 30, 2023)	

Stock information

Number of shares issued (common stock)	4,794,172,070 shares
Number of Shareholders	873,797



(As of September 30, 2023)

SoftBank's Management Philosophy and Growth Strategy



MissionInformation Revolution— Happiness for everyone

Vision Becoming a Corporate Group needed most by people around the world

Growth strategy

"Beyond Carrier"

Aim to expand business fields other than telecom while further growing the telecom business

SoftBank's Priority Issues (Materiality)

business

corporate activities



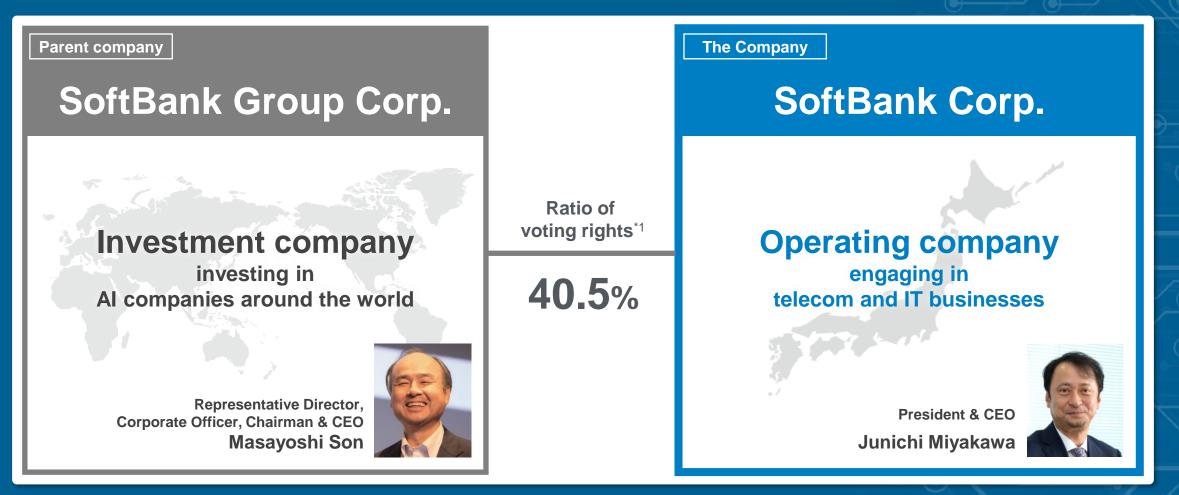
Solving social issues through business and corporate activities



Who we are: Position of the Company



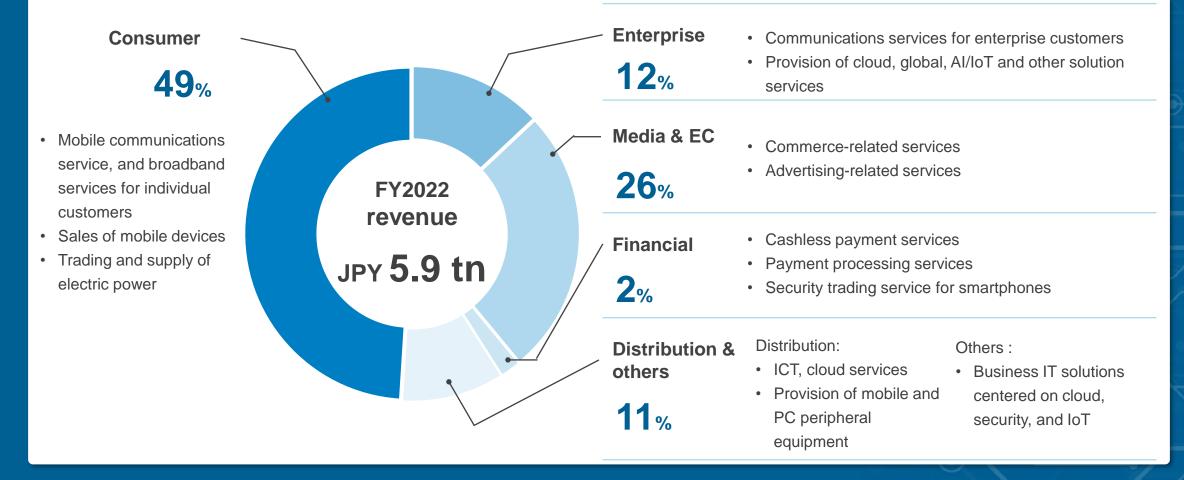
Operating company to drive the Information Revolution



Who we are: Position of the Company



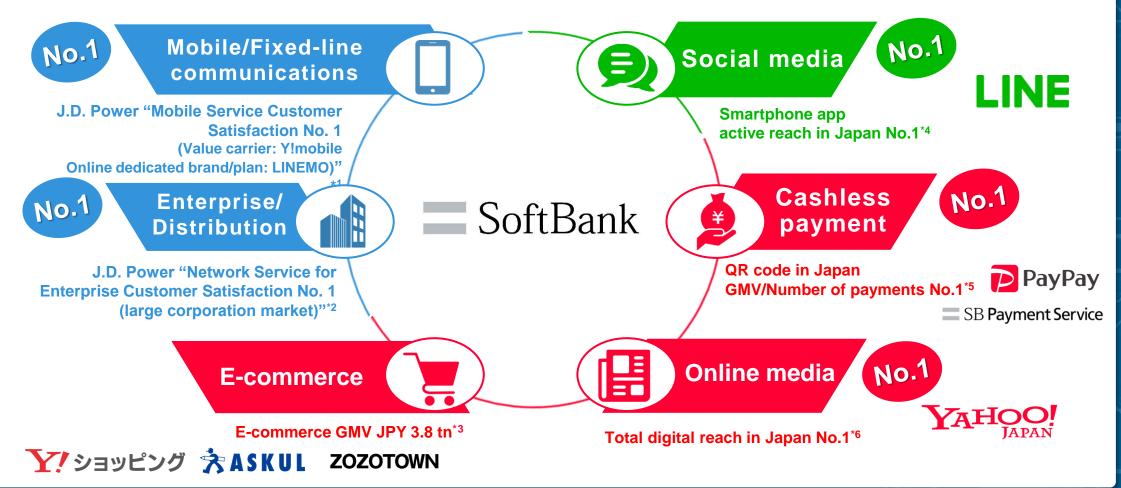
Developing diverse businesses centered on digital technology



* From FY2023, segment name of Yahoo! JAPAN/LINE changed to Media & EC. This change only pertains to the segment name, and there are no changes to the segment classification, scope, or measurement methods



Providing Japan's top-class ICT services

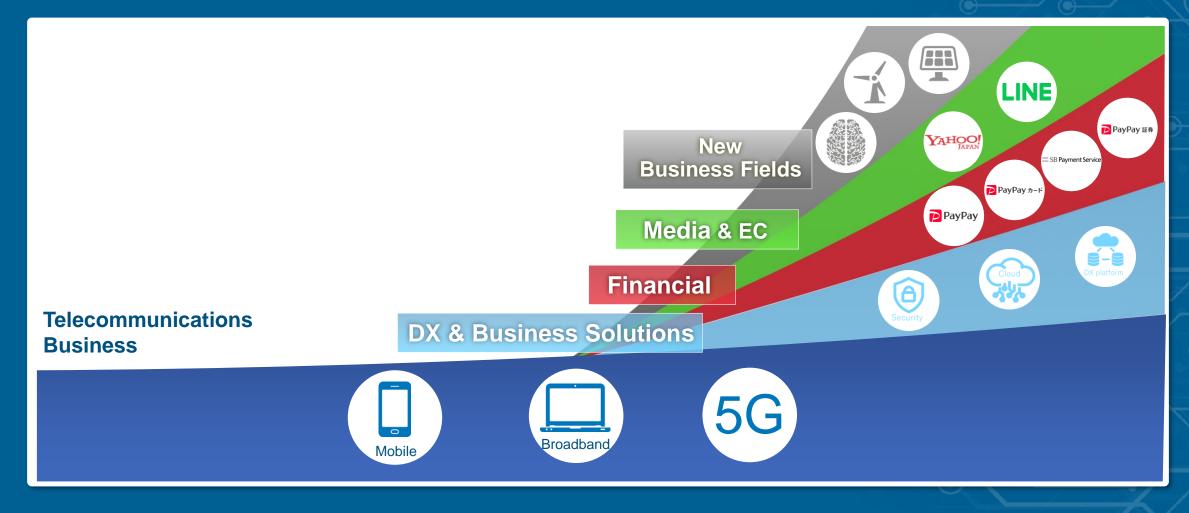


*1: 2023 Japan Mobile Service Customer Satisfaction Study by J.D. Power. Based on responses from 4,200 for value carrier and 2,400 for online dedicated brand. japan.jdpower.com/awards *2: 2023 Network Service Customer Satisfaction Survey by J.D. Power. Based on 816 responses from companies with 1,000 or more employees. japan.jdpower.com/awards *3: FY2022 result. Sum of Domestic Merchandise and Services and digital content *4: Nielsen, TOPS OF 2020: DIGITAL IN JAPAN *5: Percentage of "PayPay" was calculated from the disclosed data of the Japan Cashless Payment Promotion Council (Results of Survey on QR Code Payment Usage Trends in Japan in FY2021), based on PayPay research *6: Nielsen, TOPS OF 2022: DIGITAL IN JAPAN

Growth Strategy: "Beyond Carrier"



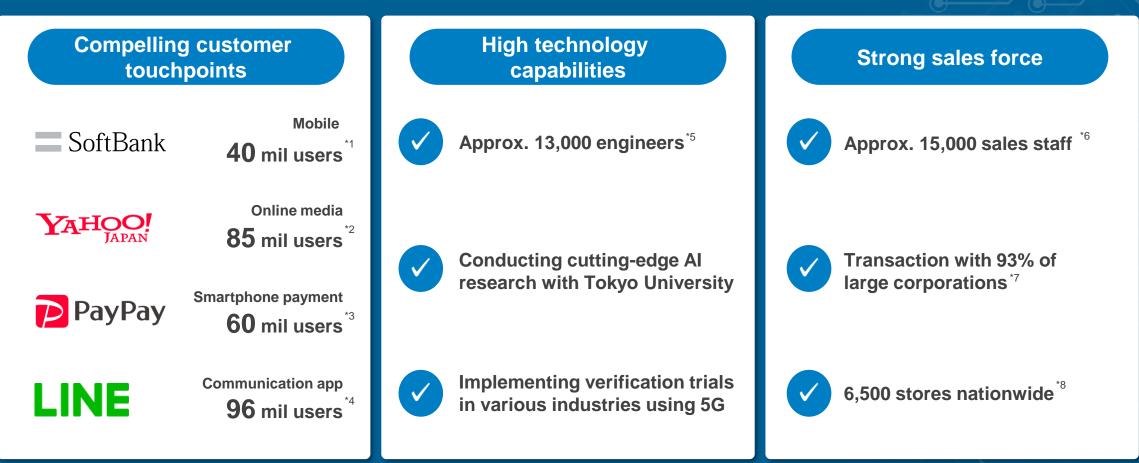
Aim to expand business fields other than telecom while further growing the telecom business



Our Strengths



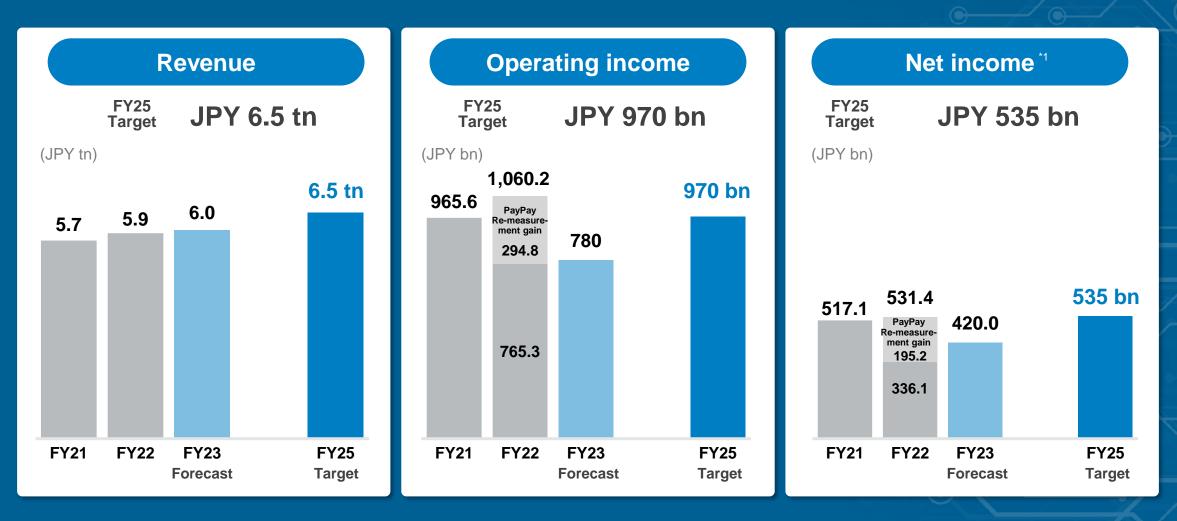
Strong business foundation to expand non-telecom fields



*1: SoftBank = Total no. of mobile main subscribers (as of September 2023) *2: Yahoo! JAPAN = No. monthly users. Nielsen TOPS OF 2022: DIGITAL IN JAPAN (Top 10 Internet services used by users in Japan). Average monthly number of users between January – October 2022. Does not include duplicate users of smartphones and PCs. *3: PayPay = No. of registered users (as of September 2023) *4: LINE = No. of Monthly Active Users (MAU) (Japan) (as of September 2023) *5: Total of the engineers in SoftBank Corp., Yahoo Japan Corporation and LINE Corporation (as of March 2023) *6: No. of SoftBank Corp.'s sales staff (March 2023) *7: Percentage of listed companies with revenue of JPY 100 bn or more that have transaction with SoftBank Corp. (FY2022) *8: Total of SoftBank and Y!mobile brands' directly-managed stores, agents, mass merchandisers and other retail channels (as of March 31, 2023)

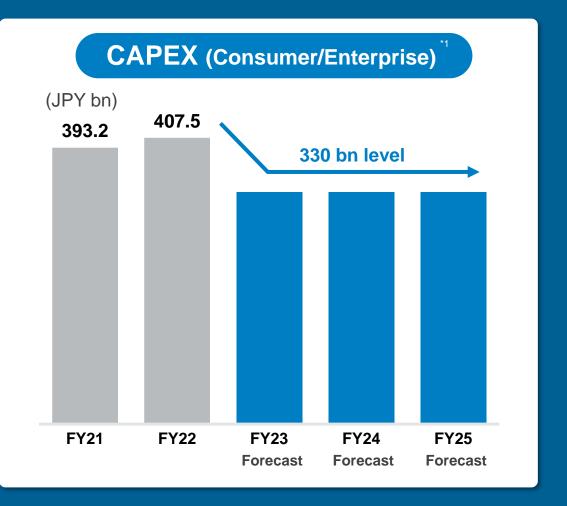


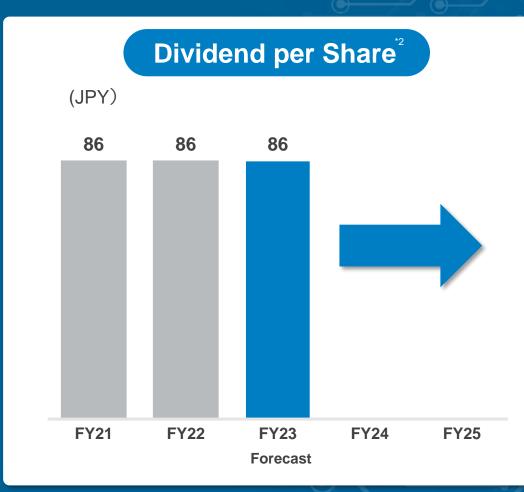
Pursue record-high net income in FY2025





Maintain high level of shareholder returns while managing CAPEX





*1: Acceptance basis *2: Dividend per share for common stock for FY2024 and beyond has not yet been determined as of November 2023

Medium-term Management Plan Financial Targets by Segment



(JPY bn)	FY2023 Operating income (Forecast)	Medium-term Management Plan Target (FY2023-FY2025)
Consumer	470.0	Mobile service revenue and operating income to hit bottom and return to growth
Enterprise	152.5	Double-digit growth for business solution and others revenue and operating income
Distribution	26.7	Operating income JPY 30 bn (FY2025)
Financial	-20.0	Turn profitable by FY2025
Media & EC	176.0	Improvement of business efficiency and renewed growth from FY2024 and beyond ^{*1}
Other	-25.2	-
Total	780.0	Recover operating income to FY2021 level (JPY 970 bn or more)

Management Structure



Junichi Miyakawa President & CEO

Dec. 1991 KK Momotaro Internet **Representative Director & President**

Jun. 2000

Nagoya Metallic Communications Corp. (currently SoftBank Corp.) President and Representative Director

Apr. 2006

Vodafone K.K. (currently SoftBank Corp.) Director & Executive Vice President (CTO)

Apr. 2021

SoftBank Corp. President & CEO, in charge of Government Relations (to present)

*SBG: SoftBank Group Corp.



Ken Miyauchi Director & Chairman



Yasuyuki Imai Representative Director & COO (Enterprise Business)



Masayoshi Son

Board Director, Founder (Representative Director, Corporate Officer, Chairman & CEO of SBG)



Jun Shimba Representative Director & COO (Consumer Business)



Kazuhiko Fujihara Board Director. **Executive Vice President & CFO**

Ratio of Independent external Directors: 45% Ratio of female Directors: 18%



Atsushi Horiba Chairman, Representative Director Former Chairman & Representative & Group CEO of HORIBA, Ltd.

Takehiro Kamigama

SoftBank

Director of TDK Corporation



Kazuaki Oki Head of Ohki CPA Office

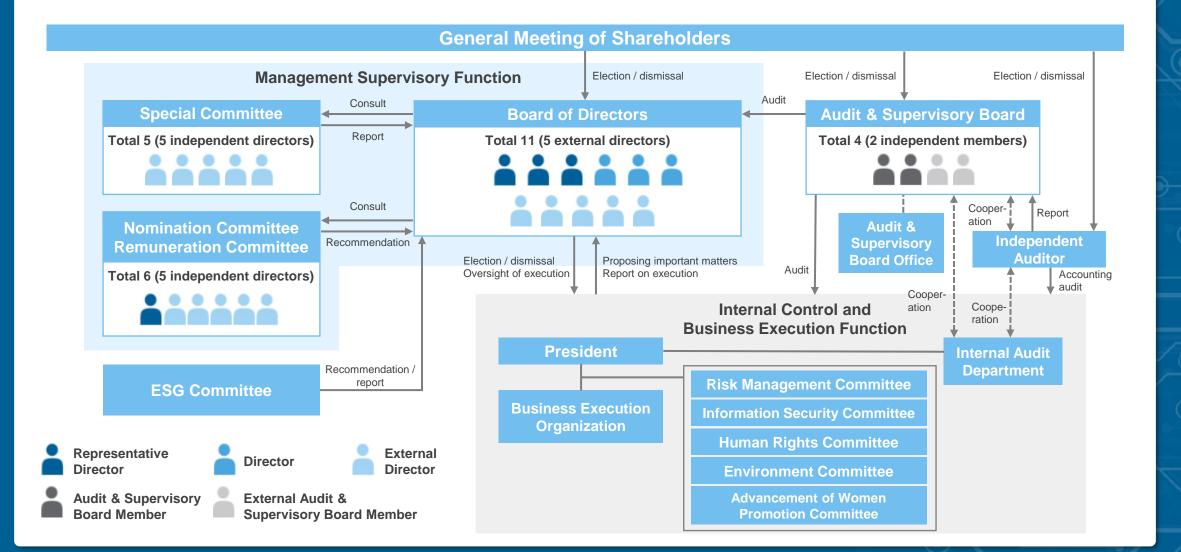


Kyoko Uemura Partner Lawyer at Miyama, Koganemaru & Associates



Naomi Koshi Partner Lawyer at Miura & Partners (Former Mayor of Otsu City)





SoftBank

Examples of ESG Initiatives

Initiatives to Achieve 'Net Zero'

Achieving zero greenhouse gas emissions

Reduce greenhouse gas emissions generated by entire value chain (Scope 3) to zero by FY2050^{*1}



Achieve 100% renewable energy for Scope 1, 2 by FY2030. Achieve 100% in FY2030 with more than half of our power consumption^{*2} from power generation from renewable energy



Signed contracts to procure renewable energy equivalent to the amount of electricity used in the telecommunications business^{*3}

Provision of telecom infrastructure

Eliminate global information disparities



Deliver telecom services to people around the world with airborne base stations of HAPSMobile Inc.^{*4}



Raised JPY 30 bn through first ESG bond to promote HAPS^{*5} business (January 2022)



World's first^{*6} successful 5G connectivity test from the stratosphere. To conduct research on the potential use and commercialization of HAPS in Rwanda and other African countries in the future (September 2023)

*1: SoftBank Corp. and its group companies *2: Sum of SoftBank Corp. and Wireless City Planning Inc. *3: Signed procurement contracts with multiple power producers *4: HAPSMobile Inc. was merged into SoftBank Corp. by an absorption-type merger on October 1, 2023 *5: High Altitude Platform Station, business that aims to provide wide area and stable telecommunications connectivity from the stratosphere *6: World's first successful 5G connectivity test using HAPS aircraft in the stratosphere. Based on public information as of October 17, 2023, survey by SoftBank Corp.

SoftBank

ESG Evaluation



Member of

Dow Jones Sustainability Indices

Powered by the S&P Global CSA

The only telecommunications company selected from Japan for "DJSI World"

2023 CONSTITUENT MSCI JAPAN ESG SELECT LEADERS INDEX

2023 CONSTITUENT MSCI JAPAN EMPOWERING WOMEN INDEX (WIN)

FTSE4Good



FTSE Blossom Japan



Highly rated in domestic surveys



work with Pride

SoftBank

DX Stock 2023 (Only company selected in the ICT industry for the 3rd consecutive year)

PRIDE Index (LGBT-related initiatives)





Awards 2023 Grand Prize

Nikkei SDGs Management Survey Received 5 stars rating NIKKEI Smart Work Awards 2023 Grand Prize

*The Dow Jones Sustainability Index name and logo are trademarks or service marks of the S&P Dow Jones Sustainability Index. FTSE Russell is a registered trademark of FTSE International Limited and Frank Russell Company. Incorporating SoftBank Corp. into the MSCI Index or using the MSCI logo, trademarks, service marks or index names is not sponsored, advertised or promoted by MSCI or its affiliates. The MSCI indexes are MSCI's exclusive property. The names and logos of MSCI and the MSCI indexes are trademarks or service marks of MSCI or its affiliates Ratings

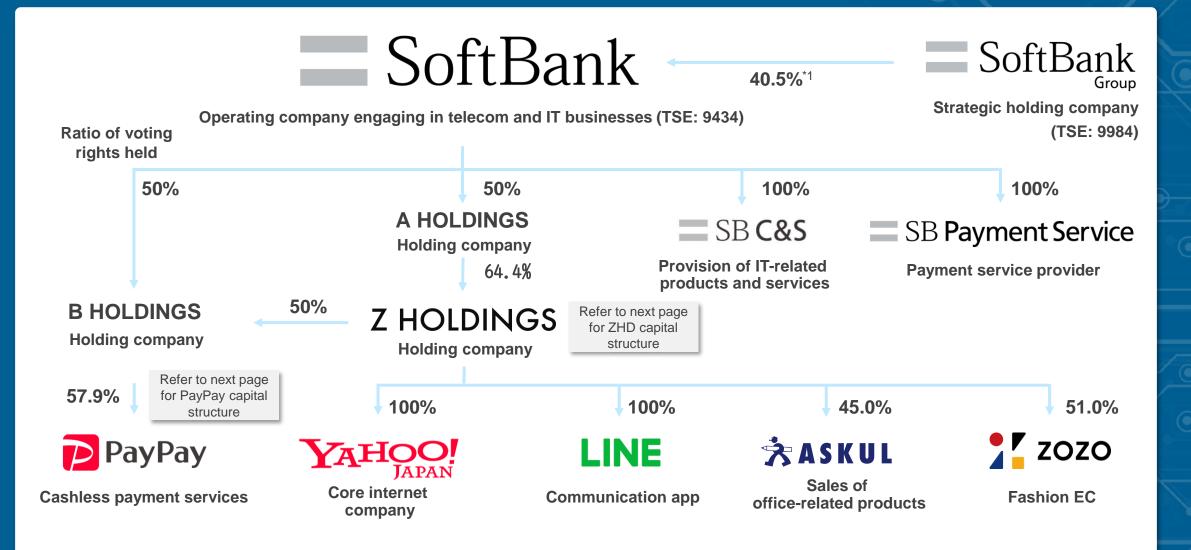
SoftBank



*The inclusion of SoftBank Corp. in any MSCI index, and the use of MSCI logos, trademarks, service marks or index names herein, do not constitute a sponsorship, endorsement or promotion of SoftBank Corp. by MSCI or any of its affiliates. The MSCI indexes are the exclusive property of MSCI. MSCI and the MSCI index names and logos are trademarks or service marks of MSCI or its affiliates

Group Structure



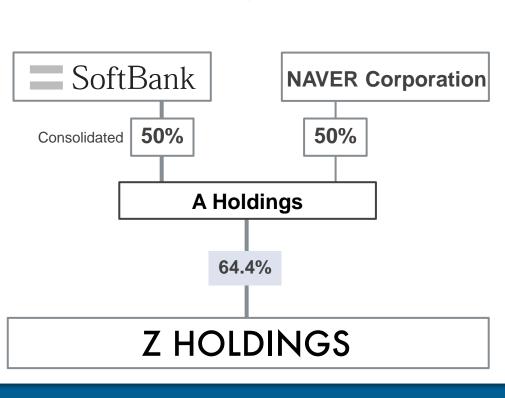


*Above shows a simplified group structure. Ratio of voting rights held as of September 30, 2023, unless otherwise specified

*1: As of September 30, 2023. The Company is directly owned by SoftBank Group Japan Corporation, a wholly owned subsidiary of SoftBank Group Corp. The stated 40.5% is the voting rights held by SoftBank Group Corp. Group Corp.

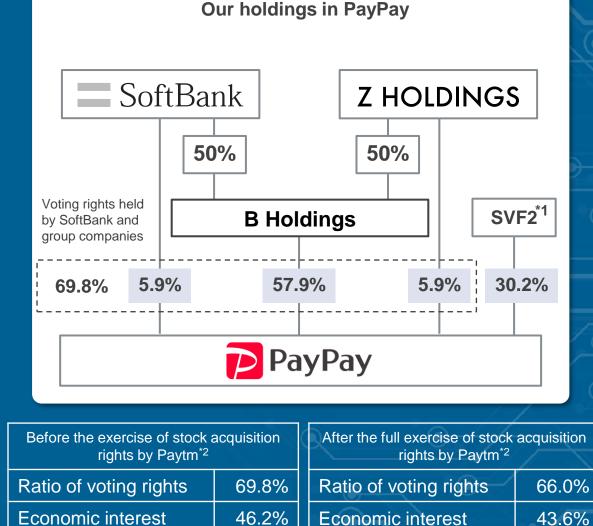
Capital Structure of ZHD and PayPay

SoftBank



Our holdings in ZHD

Ratio of voting rights	64.4%
Economic interest	32.2%



*1: SVF2: SVF II Piranha(DE) LLC

*2: Issued to Paytm at the end of September 2020. Exercisable from the end of the same month

SoftBank